

CURRICULUM GUIDE

Adapted from curriculum guide for SUGAR SKULL! A Día de Muertos Musical Adventure



ABOUT THE STORY

Join Sugar Skull, a charismatic candy skeleton, as he follows the music towards the ultimate party! He is spurred on by the tricky Chaneques, who desperately want him to be the centerpiece on their ofrenda. Along the path, Sugar Skull meets many colorful characters who teach him how Day of the Dead is much more than a party — it is a celebration of life!



LEARNING CULTURE

Sugar Skull! is a joyful adventure that delves into the rich traditions of Día de Los Muertos to deepen students' understanding of Mexican and Latin American culture. Featuring regional dances of Mexico, colorful costumes and traditional music Sugar Skull! teaches about Mexican culture beyond the expected!

WHAT PEOPLE ARE SAYING

"Equal parts artistic and educational, Mexico Beyond Mariachi re-defines the interactive entertainment experience, engaging and captivating audiences of all ages. Each member brings a unique and personal aspect to the stage, creating cohesive, well-balanced, and engaging performances. A pure delight to watch!"

Gail Boyd Director of Public Education New York Botanical Garden



SUGAR SKULL!

A VIRTUAL DÍA DE MUFRTOS ADVENTURF



ABOUT THE COMPAN'

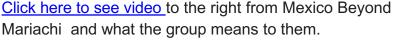
Mexico Beyond Mariachi (MBM) was created 15 years ago in New York City by a group of people who saw that there was a need in the community to know more about traditional Mexican performance culture that was extended past the stereotype of just Mariachi music.



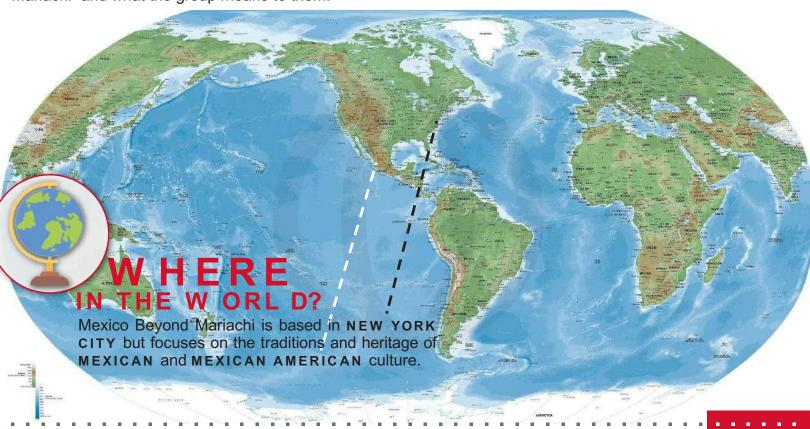
Even though Mexican influence is all around us, what do people really know about the traditions of Mexico's music and dance culture? Or the origins of the stories, legends, and myths that are interwoven together? And how do we share that knowledge with young audiences?

THEIR MISSION

Responding to the need to diversify representations of Mexican performance and art, MBM created *Sugar Skull!*. They have reached over 100,000 students in over 250 schools and communities. MBM began traveling around the United States to tell the story to young audiences and families around the United States. They believe it is an important time to reach new audiences with the message of equity, tolerance, and unity.







THEATER ARTS

SEEING A SHOW

Seeing a performance is different than seeing something on TV or watching a movie. What are some things that are different and what are the things that are the same? Use the printable chart on page i to list the similarities and differences.

In this performance you will see people singing, dancing and acting on stage. The actor uses their body, facial expressions, and voice as tools to tell the story. The actor's most important job is to communicate to the audience how their character feels about what's happening to them in the story.

THINGS TO WATCHFOR

Use the glossary below to select one or two terms that you will watch for in the actors' performances, the story, or the way the stage is set up. After the show, report your observations to the class. Add observations to a class list or create a digital record using www.padlet.com.

GLOSSARY

BELIEVABILITY: theatrical choices thought to be true based upon an understanding of any given fictional moment, interpretation of text, and/or human interaction

CHARACTER TRAITS: observable embodied actions that illustrate a character's personality, values, beliefs, and history

CONFLICT: the problem, confrontation, or struggle in a scene or play; conflict may include a character against him or herself, a character in opposition to another character, a character against nature, a character against society, or a character against the supernatural

DIALOGUE: a conversation between characters

FOCUS: a commitment by a participant (an actor, technician, director) to remain in the scope of the project or to stay within the world of the play

GENRE: relating to a specific kind or type of drama and theater such as a tragedy, drama, melodrama, comedy, or farce

GESTURE: an expressive and planned movement of the body or limbs

GIVEN CIRCUMSTANCES: the underlying actions and events that have happened before the play, story, or devised piece begins

IMAGINARY ELSEWHERE: an imagined location which can be historical, fictional, or realistic

IMPROVISE: the spontaneous, intuitive, and immediate response of movement and speech

INNER THOUGHTS: the underlying and implied meaning or intentions in the character's dialogue or actions (also known as subtext)

MOTIVATION: reasons why a character behaves or reacts in a particular way in a scene or play

NON-REPRESENTATIONAL MATERIALS:

objects which can be transformed into specific props through the imagination

OBJECTIVE: a goal or particular need or want that a character has within a scene or play

PLOT: a narrative as revealed through the action and/or dialogue; traditionally, a plot has the elements of exposition, inciting incident, conflict, rising action, climax, and resolution or falling action

PRODUCTION ELEMENTS: technical elements selected for use in a specific production, including sets, sound, costumes, lights, music, props, and make-up, as well as elements specific to the production such as puppets, masks, special effects, or other storytelling devices/concepts

SCRIPT: a piece of writing for the theater that includes a description of the setting, a list of the characters, the dialogue, and the action of the characters

STAGING: patterns of movement in a scene or play

STORY ELEMENTS: characters, setting, dialogue, and plot that create a story

TECHNICAL ELEMENTS: the elements such as sets, sound, costume, lights, music, props, and makeup used to create a unified and meaningful design for a theatrical production

THEATRICAL CONVENTIONS: practices and/or devices that the audience and actors accept in the world of the play even when it is not realistic, such as a narrator, flashback, or an aside

THEME: the aspect of the human condition under investigation in the drama; it can be drawn from unifying topics or questions across content areas

Is Día de Muertos like Halloween? Why or why not?

GOALS:

Activating Prior Knowledge
Addressing a Common Misconception

DISCUSSION STRATEGY:

Students can use sticky notes to write their opinion and post to a whiteboard chart or talk to a shoulder partner about their idea. Students may also find that they either do not know anything about Dia de Los Muertos or that they see that there may be some similarities and some differences.

GRAPHIC ORGANIZER:

Use the chart on page ii as an individual printable or to project and complete together.

Categories: what do you THINK, what did you LEARN through consulting a source, what do you still WONDER about?

No te: The source in the LEARN column does not have to be an informational article or traditional book. A student, a student's family or a member of the community are also valuable sources for rich learning!

Depending on the prior knowledge of the class, teachers and students may begin to fill in the THINK portion of the chart. If teachers find that most students do not know about Dia De Los Muertos skip to Inquiry 2 and return to this question after some initial research.

Remind students that the THINK column is a place for revision. Having initial thoughts crossed out and revised or adding additional information to an entry shows a willingness to grow your thoughts!

ENDURING UNDERSTANDINGS:

Other cultural/geographic regions have rich and meaningful traditional practices. These practices are meaningful to those persons in a similar way that my cultural/familial/religious practices are meaningful to me and my culture/family/religion.

What is the celebration of Día de Muertos?

GOALS:

Conducting Research Organizing Information

RESEARCH STRATEGY:

Students may read the primary texts on Dia de Los Muertos as a whole class or in small groups and keep notes to add to the LEARN and WONDER category. Remind students at the conclusion of their reading to consider what questions remain unanswered or what they still want to know more about.

Use the graphic organizer from Inquiry 1 on page ii as an individual printable or to project and complete together.

TEXTS TO EXPLORE:

(click on the text below the images to link to the articles)

Arts & Culture

Skeleton images go up on Mexican holiday, the Day of the Dead



Newsela article on the Day of the Dead, candy and the importance of the skeleton imagery.

Note: Create a free Newsela account to search for articles. Teachers can adjust the reading level of this article on the Newsela site.

INQUIRY 2, cont.

TEXTS TO EXPLORE



Dance group Los Tecuanes perform the "La Danza de los Tecuanes" at a festival celebrating Dia de los Muertos at the Smithsoniaris National Museum of the American Indian. (Courtesy of the Smithsonian Latino Center)

Smithsonian Article "5 Facts About Dia de los Muertos"



A short video from National Geographic Kids featuring rich images appropriate for all ages.



This video for older students complicates the relationships that both cultures and individuals have with the celebration from Eddie G.





National Geographic Kids Article on the traditions in Dia de Los Muertos

NOTE-TAKING SIDE-BAR:

Many teachers assume students know how to take notes. But often, students are never explicitly taught how to take thorough notes in an efficient way. Consider discussing the following tips with students ready to take notes and model for younger learners.

- 1. Underline new vocabulary.
- 2. Skip lines between new ideas.
- 3.Draw lines between ideas or facts that connect to each other.
- 4. Take notes using symbols and drawings, not just words.
- 5.Don't worry about spelling as you take notes. You can check for proper spelling later.
- 6. Use bullet points to list sub-points.
- 7. Place a star by main ideas.
- 8. Place a question mark by anything you do not understand.
- 9. Abbreviate.

(adapted Facing History Teaching Resource Library)

What traditions to others have to connect with their lost loved ones?

GOALS:

Connecting to Global Perspective Presenting Information

RESEARCH STRATEGY:

Students can learn more about the way other cultures and regions around the world celebrate and mourn the cycle of life and check out some interesting traditions by reading the two texts below or by embarking on their own research. It might be useful to jigsaw the text so that students are only responsible for reading a smaller segment of the larger work and presenting what they discovered to the class.

Note: The resource from the Smithsonian (see below) would be great for small group exploration and is divided into 6 slides!

TEXTS TO EXPLORE:

(click on the text below images to link to the articles)

Festivals of the Dead Around the World

In the United States, Halloween is mostly about candy, but elsewhere in the world celebrations honoring the departed have a spiritual meaning



Smithsonian Magazine



This article from Fodors Travel has beautiful photography from many cultural celebrations.

PRESENTING NEW LEARNING:

Students can create a slide or two in a shared google slide show or can create a poster sharing their main understandings about their assigned portion of the article featuring (at minimum):

- 1. The name of the festival
- 2.The country or countries in which it is celebrated
- 3. What time of year or date is it celebrated
- 4. Who participates (all the people, only men, only people of a certain religion?)
- 5.(At least) three interesting facts about the festival that someone visiting might like to know

TECHNOLOGYEXTENSION:

For older students or for those looking to incorporate more technology into their presentation students can use Animoto https://animoto.com and create a short movie from still images and even add a voice recording. Note: Have students join a class account or have them create individual accounts in order to save and access past work.

My traditions (as a family/culture/ religion/community) connect me to others. Why or why not? Is this meaningful to you?

GOALS:

Dr a wing on Funds of Kno wledge Connecting to Self and Others

STRATEGYFOR ENGAGEMENT:

Define "tradition" by asking for student input. "What does tradition mean?"

A kid-friendly definition from Merriam-Webster:

Tradition 1: the handing down of information, beliefs, or customs from one generation to another. 2: a belief or custom handed down from one generation to another. tradition. Noun.

Have students first complete a 5-minute quick write to the prompt:

In my (family/culture/religion/community) we have the tradition:

Invite students to consider anything that their family does to celebrate birthdays or holidays in their home, something special that happens at their church each year, or an event in their neighborhood or community. Teachers may need to model examples, especially for younger students.

After completing the quick-write students should be prepared to discuss whether they feel more connected to others through this tradition (or not) and why that tradition is meaningful to them with a partner or small group.

BIG QUESTIONS:

If not to connect people, why might traditions exist?

Why do people across all kinds of religious, cultural and geographic communities create traditions to mark important occasions and gather together?

Have students complete a page (printable on page iii) to be made into a class book (digital or paper) or ask students to create a thinglink (www.thinglink.com) using an image that represents their tradition and create at least three short connections: one that defines/explains the tradition, another that explains the image chosen and a third that explains how it connects them to others. Students may present their thinglink and explain their connections in a Living Museum gallery desk walk.

REFLECTING WITH THE ARTS

ARTFORM 1: VISUAL ARTS

REFLECTION STRATEGY:

Students will "read" the art and video below by answering guided questions.

USING VISUAL THINKING STRATEGIES:

VTS directions adapted from Facing History and Ourselves

Display the image (page iii) or pass out copies to students. Then pose the following three questions in order. Pause after each question to give students time to reflect.

- 1. What do you SEE? What details stand out? (At this stage, elicit observations, not interpretations.)
- 2. What do you THINK is going on? What makes you say that?
- 3. What does this make you WONDER? What broader questions does this image raise for you?

Follow the same three steps for the video link. Play through multiple times if needed. Expand the first question to include: What did you HEAR?

Watching and listening to the webcam video creates a feeling of being immersed in the scene. It might provide an opportunity for a creative writing response, such as an imagined story in the setting of the video or a poem which evokes the 5 senses:

I see/I hear/I touch/I taste/ I smell



Webcam Mexico video of Día de Los Muertos (audio with no narration)

REFLECTING WITH THE ARTS

ARTFORM 2: THEATER

WRITING A SHORT SCRIPT:

One way to revisit the experience of attending a performance or to reinforce literature experienced in the classroom is to create a script and dramatize a favorite scene, the main plot points or even to use the existing story as a catalyst for something new.

Teachers may need to model the formatting of the scene.

SPEAKER 1: I'd love to create an ofrenda with you.

SPEAKER 2: Great, let's get the materials we need.

After students read or revisit a remembered scene to create a short script they can select parts in small groups to present to the class. Readers focus on fluency and expression.

Feel free to expand into adding props and focus on gestures and facial expressions that convey how the character is feeling in the scene if students have mastered the basics!

Students may work in small groups or as a whole class to recall the dialogue and action from a scene in *Sugar Skull* or in the books below:

Rosita y Conchita, Eric Gonzalez and Erich Haeger Click here to see a video of the book read aloud in English and Spanish

The Day of the Dead/El Día de Los Muertos, Bob Barner

Clatter Bash! A Day of the Dead Celebration, Richard Keep

I Remember Abuelito: A Day of the Dead Story, Janice Levy


The Spirit of Tio Fernando: A Day of the Dead Story, Janice Levy


Pablo Remembers, George Ancona

The Dead Family Díaz, P.J. Bracegirdle

The Day of the Dead, Tony Johnston

Click here to see a video of the book read aloud









The teacher can discuss with students:

"After you leave the performance in some ways your experience of it has just begun! We want you to continue thinking about the people you saw and heard on stage and the ideas you had about what it all meant? Take some time to consider one (or more!) of the questions below:

- 1. What part was most memorable or stuck out in your mind?
- 2. What idea did the performance make you consider? Did you have any connections?
- 3. What part was most interesting to see or to listen to? What was your favorite?"

Use the prompt below to share with your class, with families or with us at Des Moines Performing Arts, about your experience.



After attending the performance, discuss the experience with your students. Ask them questions about what parts of the show they found to be most exciting or surprising. Next invite students to write letters to the performers about the experience. Use the template on the right, if helpful.

Once completed, mail the letters to:

Sugar Skull 129 73 Street North Bergen, NJ 07047

If you'd prefer to email us a batch of letters, that'd be great too! Our email address is:

info@mexicobeyondmariachi.com

We'll do our best to send your class a reply!

Follow our template below to get started.

Dear

DATE

Write a sentence or two about you – your name, age or grade to introduce yourself!

(If you get stuck, here are some sentence starters to get you thinking:)

My favorite part of the show was...

While watching the show I felt... because ...

I have drawn a picture of the scene when...

This experience was special because...

Sincerely,

(your name)

Students might choose to draw a favorite part or create a collage. They might choose to write a letter or a short story that is connected to the performance; they might even make a video where they share a review and post to the class webpage!

RESOURCES AND SOURCES

Newsela

https://newsela.com/read/day-of-dead/id/23693/

National Geographic Kids

https://kids.nationalgeographic.com/explore/celebrations/day-of-the-dead/

Smithsonian

https://insider.si.edu/2016/10/5-facts-dia-de-los-muertos-day-dead/

Video from National Geographic Kids

https://www.youtube.com/watch?v= sSawpU81cl

Video from Eddie G. (older students)

https://www.youtube.com/watch?v=LVltJThmgRQ

Smithsonian Magazine article

https://www.smithsonianmag.com/travel/festivals-dead-around-world-180953160/?page=1

Infographic

https://informationisbeautiful.net/visualizations/colours-in-cultures/

Fodors Travel

https://www.fodors.com/news/photos/14-death-festivals-around-the-world

Guide for Additional Resources and Crafts:

Museum of Latin American Art

https://static1.squarespace.com/static/59b9c2b7d2b8570174037c16l/J5baee13553450afc1658e89d/1538187579945/2018+MOLAA+Dia+de+los+Muertos+Packet.pdf

Diego Rivera Painting

WikiArt

Diego Biography Video

https://www.youtube.com/watch?v=47aaDNjlDuc

Anatomy of a Day of the Dead altar

http://www.chicagotribune.com/news/ct-day-of-the-deadaltar-diagram-spanish-english-20151029-ht

Mexico Webcam

https://www.youtube.com/watch?v=icBXIBu oik

Rosita y Conchita book

https://www.youtube.com/watch?v=zhrz0ykXPCI

The Day of the Dead/El Día de Los Muertos, Barner

https://www.youtube.com/watch?v=5otGdjv8RuE

The Day of the Dead book, Johnston

https://www.youtube.com/watch?v=2LY5oySIHDU

COMPARE AND CONTRAST

ABOUT THE ART (PAGE 3)

Use this printable chart to list the similarities and differences between going to the theater and watching tv or seeing a movie. How are they the same? How are they different?





SIMILARITIES	DIFFERENCES

GRAPHIC ORGANIZER

INQUIRY 1AND 2 (PAGE 4 AND 5)

what do you THINK	what did you LEARN	what do youstill WONDER

TRADITION PRINTABLE

INQUIRY (PAGE 8)


What is a holiday or tradition that you celebrate with your family and friends?

Why does your family choose to honor this tradition?

Do you make any special foods? If so, which ones?

Do you decorate your home and/or do you dress in a special way?

If so, draw it out! Draw a picture of you and your loved ones celebrating.




MOLAA EDUCATOR PACKET Día de los muertos | 2018



DIEGO RIVERA'S PAINTING

REFLECTING WITH THE ARTS (PAGE 9)



Day of the Dead, Diego Rivera, 1944